





GLASS SHELF SUPPORTS



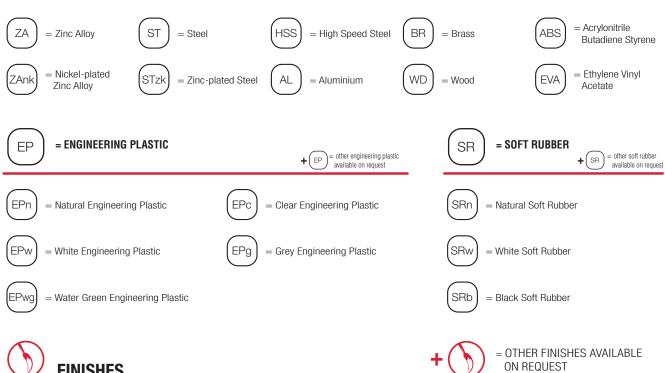
# SYMBOLS AND FINISHES LEGEND

# **SYMBOLS**



NOTE: Printing errors and omissions may exist despite our best efforts to ensure accurancy. We reserve the right to alter specifications without notice.

# **MATERIALS**



# **FINISHES**

AA	Natural	JB	Bright Aluminium	QB	Walnut
AB	White	JC	Aluminium - Chrome	RO	Red
AC	Opal White	JD	Matt Aluminium	UZ	T -Met
AE	White 9010	JE	Satin-finished Aluminium	WA	Bronzed
AK	Champagne	JF	Aluminium - Brass	WI	Burnished
AL	lvory	JG	Aluminium 5	XD	Satin-finished Steel
EA	Black	JL	Aluminium PE 11	YA	Nickel-plated
EB	Glossy Black	JM	Aluminium RAL 9006	YB	Bright Nickel-plated
EC	Matt Black	KA	Chrome	YC	Matt Nickel-plated
EE	Anthracite	KB	Bright Chrome	YD	Satin-finished Nickel-plated
FU	Gunmetal	KC	Matt Chrome	ZA	Zinc alloy
GR	Raw	MA	Brown	ZN	Zinc-plated
HA	Brass-Plated	MB	Light Brown 1	ZQ	Bright Gold
HH	Tropicalized	NN	Metallic Beige	ZY	Titanum
HL	Raw Brass	NO	Beige	ZZ	Clear
IA	Grey	OA	Oak	00	Insignificant finish
IB	Metallic Grey	OZ	Ash		
IF	Middle Grey	PA	Light Ash		
IJ	Light Grey	ΡZ	Beech		
IL	Grey 20	QA	Maple		









## PEKI

PEKI is the new technical shelf support with a captive design to lock glass shelves 4 to 10mm thick.

- It consists of two elements:
- The main body with the locking screw pin.

- The upper bracket with groves which is pushed down into the main body until it perfectly fits the glass thickness.

90° clockwise turning of the screw pin and the glass is safely locked.

#### In accordance with the regultaion UNI EN 14749/05.

Zinc alloy Engineering plastic







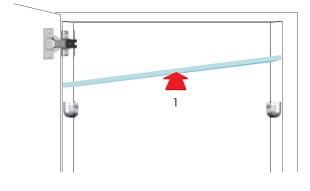
UNI EN 14749/05.

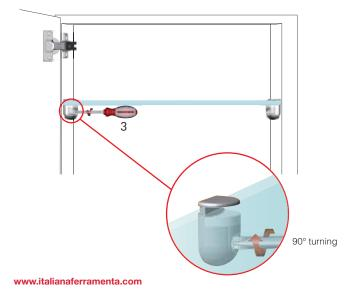


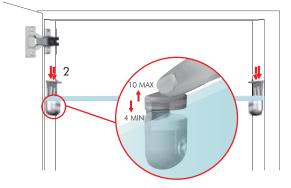
### Assembling with smooth pin



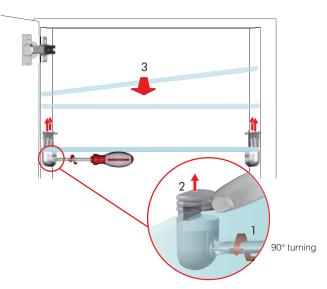
#### SHELF INSTALLATION







#### SHELF REMOVAL FOR NEW REPOSITIONING





GLASS SHELF

**SUPPORTS** 

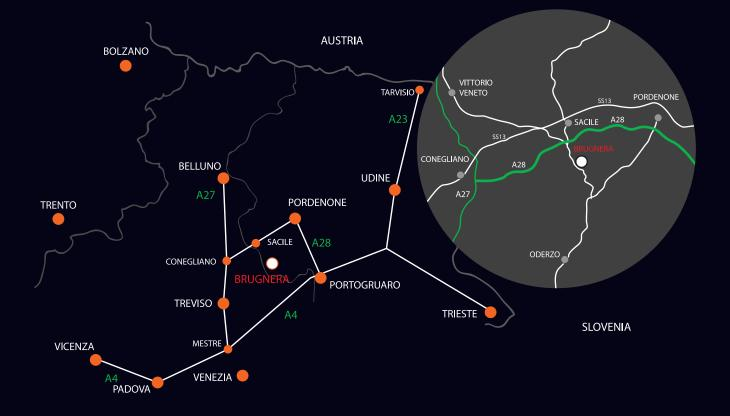








16013040<mark>YA</mark>





www.italianaferramenta.com