





SHELF SUPPORTS



# SYMBOLS AND FINISHES LEGEND

#### **SYMBOLS**



= SHELF SAFELY LOCKED DURING TRANSPORTATION AND AT HOME.



= ANTI-TURNOVER LOCKING SYSTEM



= NORMS / PATENTS



= PHILLIPS / POZIDRIV



= NEWTON



= PART.NO



= HEXAGONAL SOCKET



= FRICTION



= PCS. PER PACKAGE



= BLADE SLOT



= AUTOMATIC



= COMBI SLOT



= DROP DOWN



= CAPACITY LOADING



= COUNTERSUNK HEAD



000111211001111112112



= STANDARD HINGE



= WOOD / GLASS THICKNESS



= FLANGE HEAD

= PAN HEAD



= KIMANA HINGE



= DIAMETER

= HOLE DIAMETER



= FLAT HEAD



= FLAP HINGE



= LENGTH



= TRILOBULAR SCREW



= WITH SPRING



= HEIGHT



= SELF-TAPPING SCREW



= WITHOUT SPRING



= RIGHT VERSION



= EURO THREAD



= REVERSED SPRING



= LEFT VERSION



= METRIC THREAD



= PRE-INSERTED SCREW



= FOR ROUND TUBE



= SETTING CODE



= PRE-INSERTED SCREW AND SPREADING BUSH



= FOR OVAL TUBE



= PCS. PER PAD

= CUT ON REQUEST



= WITH BUFFER



= SELF ADHESIVE




= WITH MAGNET

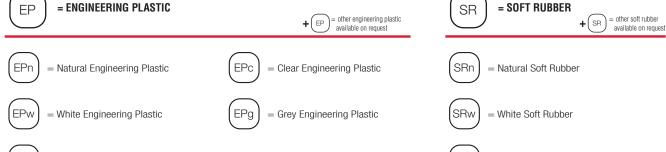


= WITH FLANGE

NOTE: Printing errors and omissions may exist despite our best efforts to ensure accurancy. We reserve the right to alter specifications without notice.

#### **MATERIALS**





= OTHER FINISHES AVAILABLE

EPwg	= Water Green Engineering Plastic	SRb	= Black Soft Rubber
			,







### **FLIPPER**

FLIPPER is the wood shelf support slotted into the shelf by making face borings. The shelf has to be pushed downwards onto the side dowels, which can be placed or screwed into any position required.

The side dowels slot into the socket of the shelf supports and a click locks the shelf in position.

To provide a structural fastening to the furniture screwed side dowels are required, so that the shelf flushes with the sides, due to the angled shape of the shelf support sockets.

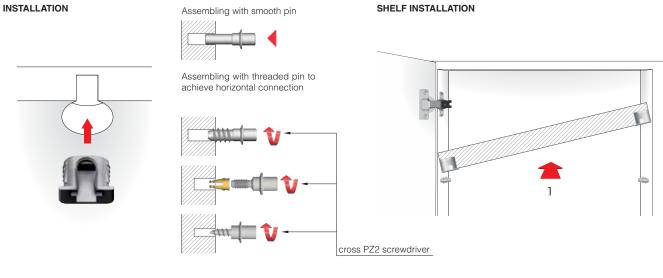
In accordance with the regulation: UNI EN 14749/05.

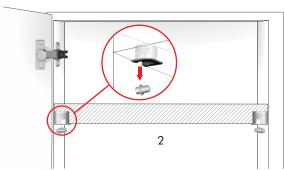


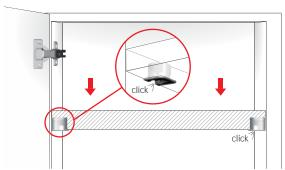




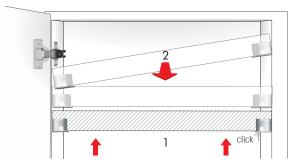






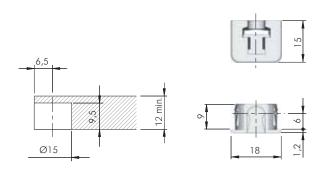


#### SHELF REMOVAL FOR NEW REPOSITIONING

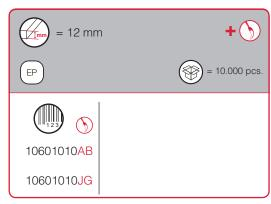


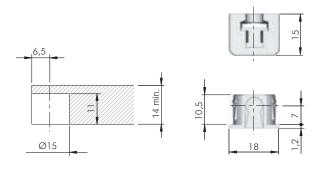




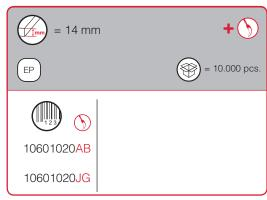


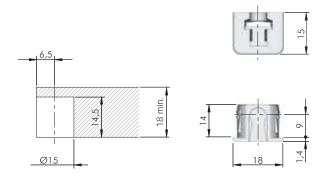




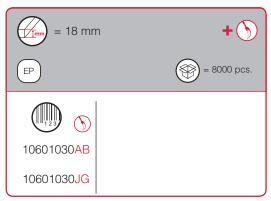







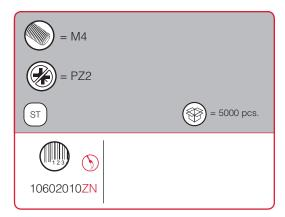




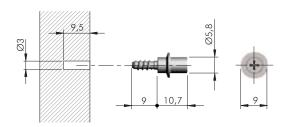


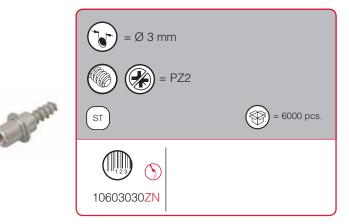


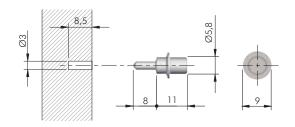




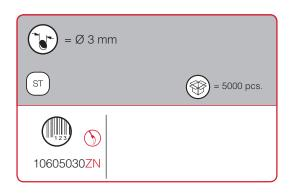


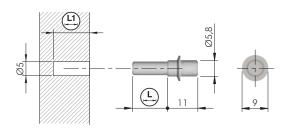




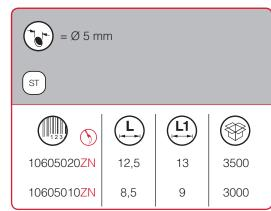






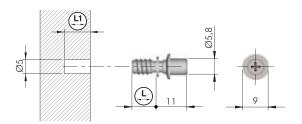




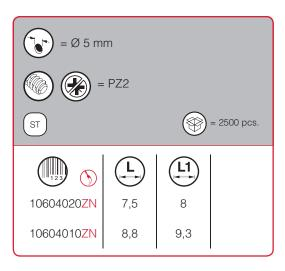


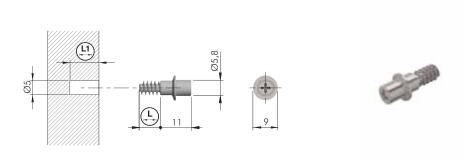




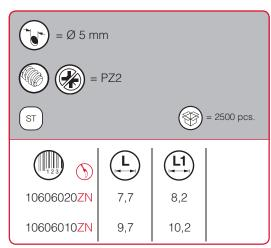




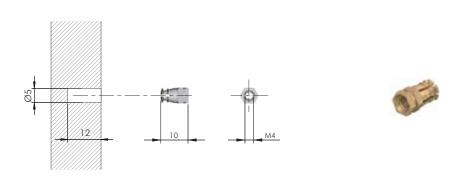


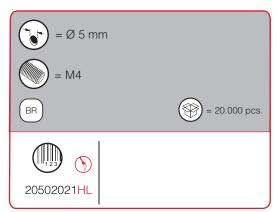


Note: Special threaded pin to avoid hole damaging for shelf repositioning.

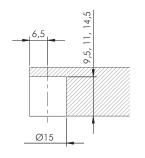



## **FLIPPER FIXING ACCESSORY**





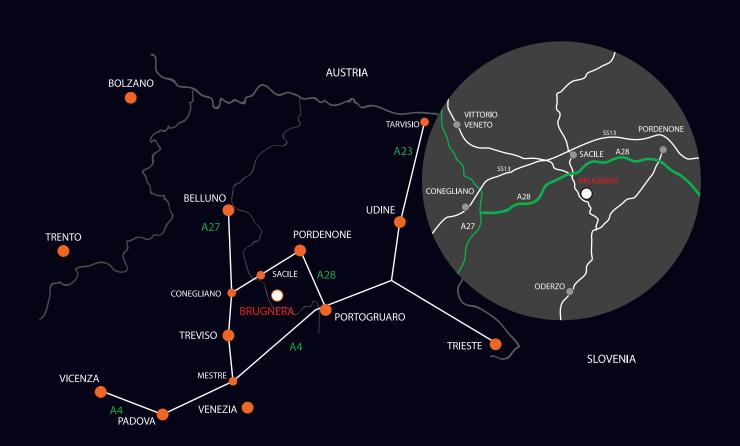
## **DRILL BIT FOR FLIPPER 12, 14, 18 mm**







www.italianaferramenta.com





www.italianaferramenta.com